©COOLON TUNNEL RAY

62W LED Conveyor/Area Light

Robust and energy efficient replacement for conventional tunnel lights

Low profile light that provides unmatched performance for illuminating mining tunnels.

Built on the backbone of the multi-award-winning DLK, the Tunnel Ray is both lightweight and versatile with the flexibility to fit many different applications.


The Tunnel Ray is designed to provide the most energy-efficient way of delivering a level of luminance that far exceeds that of its comparable gas discharge lamp predecessors.

Designed for use in:

OOLC

- Tunnels and corridors
- Enclosed Conveyor Belts
- Enclosed Conveyor Walkways
- Stairwells and platforms
- Confined Spaces
- Wall and Bulkhead lights
- Switching Rooms





High quality light output

The Tunnel Ray is the perfect choice of luminaire for applications that require:

- Energy Efficiency
- Glare Free High Quality White Light
- High Colour Rendering Index
- No Stroboscopic Effect

Robust, solid body design

Built on the backbone of the multi-award winning DLK, the Tunnel Ray uses the same, proven solid body technology that allows it to be compact, lightweight, robust and completely resistant to vibrations.

- Impact/Shock Proof
- Chemical Resistant
- High Pressure Washable
- Unaffected by Severe Temperature Variations





COOL SURFACE TEMPERATURE

Coolon's Industrial LED fittings have a much lower surface temperature than traditional HID equivalents which prevents dirt from baking onto the luminaire. This allows for easier cleaning and will prolong the lifespan of the luminaire.



NO FLICKERING

LED luminaires run on constant low voltage DC power and do not produce any visible stroboscopic effects, thus reducing the strain on eyes and significantly improving safety in areas where moving machinery is present.



LOW SUSCEPTIBILITY TO VIBRATION

This luminaire is designed to handle continuous exposure to vibration. A typically critical issue affecting the life and operation of most common gas discharge lamp based light sources is mechanical shock and vibration.



3 YEARS FACTORY WARRANTY

Coolon Luminaires are covered by a solid comprehensible manufacturer's warranty that covers a range of possible defects and performance parameters throughout the duration of the warranty period.

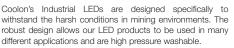


INSTANT ON/OFF

LEDs do not require warm up. Instant on to 100% output translates to no downtime, improved safety and the ability to utilize sensor switching to significantly save energy.



HIGH IP RATING - IP66





LONG USEFUL OPERATING LIFE

At Coolon we believe the lifetime of a luminaire is so much more than just the LED's. Coolon product lifetime takes the entire luminaire into consideration and each product is backed by a comprehensive warranty – that's the Coolon confidence.

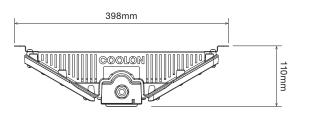


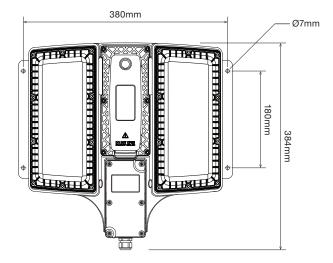
PROUDLY MADE IN AUSTRALIA

Our products are designed and manufactured in Australia. Engineered to perfection, using only the highest quality components and highly skilled labour, each luminaire is assembled and thoroughly tested to ensure that it exceeds the highest standards.

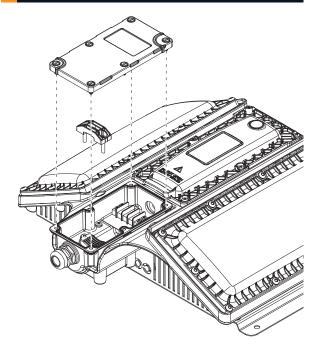


DIMENSIONS





EASY JUNCTION BOX ACCESS AND INSTALLATION



TURTLE FRIENDLY OPTION



Tunnel Ray is available in turtle friendly Amber. In many coastal areas white light may not be permitted for use, as it is believed to be disrupting breeding cycles of certain species of sea turtles. Coolon has specifically designed a variation of Tunnel Ray in 595nm (nanometers) Amber that is in the region of their lowest visual sensitivity.

TECHNICAL SPECIFICATIONS

Product	Tunnel Ray LED C	Tunnel Ray LED Conveyor / Area Light		
Model	TNR (MP)	TNR (ELV)		

Optical Characteristics

Luminous Flux (Photometered)	5,257 – 7,066 lm	4,966 – 6,675 lm
CCT	CWT / WWT / AMB / GR	N / RED

Electrical Characteristics (Luminaire)

Power Consumption	69W Typical	62W Typical
Nominal Voltage	230VAC	24VDC
Voltage Range	90 – 305VAC, 127 – 431VDC	23 – 27VDC
Frequency Range	47 – 63Hz	N/A
Power Factor	>0.95 / 230VAC	N/A
Leakage Current	<0.75mA / 277VAC	N/A

Environmental	
IP Rating	IP66
Impact Rating	IK09
Salt Spray Tested	Yes
Operating Temp. Range	-20 to +50°C
Thermal Management Type	Active/Continuous
Expected Lifespan	50,000 Hours to 70% Brightness
Material Composition (Body)	Aluminium Alloy (Anodised and E-Coated)
Material Composition (Optics)	PC LEV1700
Material Composition (Bracket)	Stainless Steel 316

Weight/Packaging

Luminaire Weight	5.1kg with Hood
Bracket Weight	1.1kg SS Bracket
Packaging Dimensions	460 x 440 x 180mm
Packaging Weight	6.4kg (Standard)

Warranty Warranty

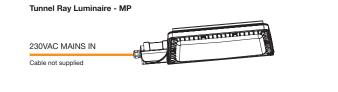
3 years warranty as standard. 5 years extended warranty optional.

¹ Optical and electrical characteristics are measured using Cool White LEDs (CWT)

² Reading taken while test unit operating in steady state. Ambient temperature during testing is typically 25°C. Individual unit behaviour may differ due to electronic component tolerance and ambient conditions. Product parameters and application suitability shall be checked by the user prior to commissioning.



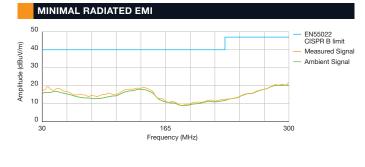
WIRING CONFIGURATION



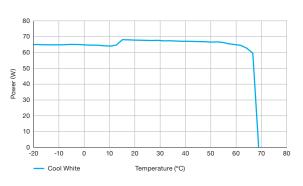
Tunnel Ray Luminaire - ELV

24VDC IN Cable not supplied



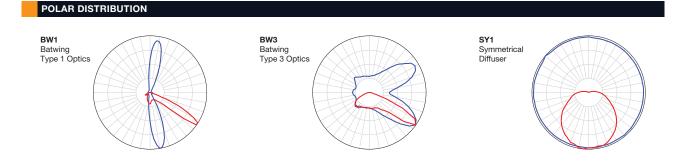


AMBIENT TEMP VS POWER



COLO	COLOUR TEMPERATURES						
	AMBER 1800K	WARM WHITE ≤ 3250K	NEUTRAL WHITE 3251K – 4250K		COOL WHITE 4251K ≥		
1000K	2000K	і 3000К	и 4000К	5000K	6000K	7000K	8000K

All colour temperatures are indicative. Some variation can occur.



ORDERING EXAMPLE

TNR - NLS - CWT - SY1 - MP¹

PRODUCT	TYPE	COLOUR TEMP	OPTICS	SUPPLY OPTION	

PRODUCT	TYPE	COLOUR TEMP	OPTICS	SUPPLY OPTION
TNR	NLS No Day Light Sensor	CWT Cool White	BW1 Batwing Type 1	MP Mains Powered
		WWT Warm White	BW3 Batwing Type 3	ELV Extra Low Voltage Luminaire
		AMB Amber	SY1 Symmetrical / Diffuser	EML Luminaire for Emergency Pack
		GRN Green		
		RED Red		

¹ If SUPPLY OPTION is not specified, Standard Configuration Mains Powered will be supplied

