

© COOLON STELLAR

500W LED High Bay

Heavy-duty industrial high bay for extreme heights.

Poor light levels are a problem in high-ceilinged applications. But with STELLAR, they are not your problem. Beam shaping optics push lumens from extreme heights of as much as 30 metres, focusing light exactly where you need it.

Engineered to perfection to be the most heavy-duty high bay on the market, STELLAR feels right at home in dirty, dusty, high-temperature environments. Resistant to dirt bake-in and protected from overheating, STELLAR delivers predictably outstanding performance where you need it most.

Day-bright illumination from extreme heights. Outstanding performance in hot and dirty environments. Versatility in installation.

Designed for use in:

- Mobile plant workshops
- Hangars
- Smelters
- Warehousing
- Aircraft storage facilities
- Spacecraft and defence storage facilities
- Construction yards







COOL SURFACE TEMPERATURE

Coolon's Industrial LED fittings have a much lower surface temperature than traditional HID equivalents which prevents dirt from baking onto the luminaire. This allows for easier cleaning and will prolong the lifespan of the luminaire.



NO FLICKERING

LED luminaires run on constant low voltage DC power and do not produce any visible stroboscopic effects, thus reducing the strain on eyes and significantly improving safety in areas where moving machinery is present.



LOW SUSCEPTIBILITY TO VIBRATION

This luminaire is designed to handle continuous exposure to vibration. A typically critical issue affecting the life and operation of most common gas discharge lamp based light sources is mechanical shock and vibration.



5 YEARS FACTORY WARRANTY

Coolon luminaires are covered by a solid comprehensive manufacturer's warranty that covers a range of possible defects and performance parameters throughout the duration of the warranty period.



INSTANT ON/OFF

LEDs do not require warm up. Instant on to 100% output translates to no downtime, improved safety and the ability to utilize sensor switching to significantly save energy.



HIGH IP RATING - IP66

Coolon's Industrial LEDs are designed specifically to withstand the harsh conditions in mining environments. The robust design allows our LED products to be used in many different applications and are high pressure washable.



LONG USEFUL OPERATING LIFE

At Coolon we believe the lifetime of a luminaire is so much more than just the LED's. Coolon product lifetime takes the entire luminaire into consideration and each product is backed by a comprehensive warranty – that's the Coolon confidence.

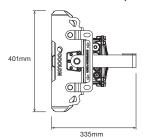


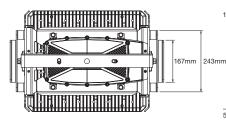
PROUDLY MADE IN AUSTRALIA

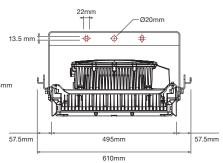
Engineered to perfection, using only the highest quality components and highly skilled labour, each luminaire is assembled and thoroughly tested to ensure that it exceeds the highest standards.

DIMENSIONS

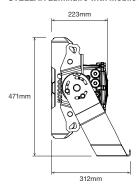
STELLAR Luminaire with Suspension Bracket

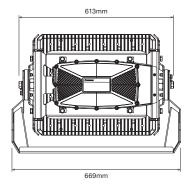


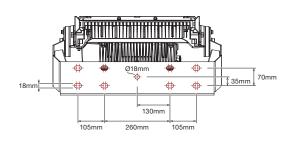




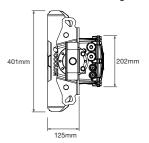
STELLAR Luminaire with Mobile Plant Bracket

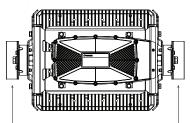




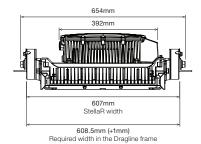


STELLAR Luminaire with Dragline Mounting Bracket





50x50x5mm angle bracket on existing frame of dragline.
User must prepare the frame for installation.



TECHNICAL SPECIFICATIONS

Product

Model	STELLAR-MP230	STELLAR-MP415
Optical Characteristics		
Luminous Flux (Photometered)	63,000 – 63,472 lm	
CCT	CWT / NWT / AMB	
CRI	>70 excluding amber	

STELLAR LED High Bay

Electrical Characteristics (MP Luminaire)

Power Consumption	520W				
Nominal Voltage	230VAC	415VAC			
Voltage Range	90 – 305VAC 127 – 250VDC	249 – 440VAC 352 – 500VDC			
Frequency Range (AC)	47 – 63Hz				
Power Factor	0.96	0.95			
Surge Protection	DM 6kV, CM 10kV				
Inrush Current (I2t)1	4.70 A ² s	20.4 A ² s			
Total Harmonic Distortion (THD)	<20%				
Leakage Current		<0.70mA @ 480VAC/60Hz			

Electrical Characteristics (RPS Luminaire)

Power Consumption	500W		
Voltage Input	90 – 110VDC		
Max Current	5000mA		
Cable Extension	Distance between the power supply and luminaire can be extended up to 100 metres using 2.5mm ² cable.		

Electrical Characteristics (RPS230 Power Supply)

Model Part Number	PWR-CLN-600-CC5000-381AL-MP230		
Voltage Range	100 - 277VAC / 127 - 250VDC		
Frequency Range	47 – 63Hz		
Power Factor	0.95		
Leakage Current	<0.75 mA IEC 60598-1; 240VAC/ 60Hz; Grounding effectively		
Surge Protection	6kV line-line, 10kV line-earth		

Electrical Characteristics (RPS415 Power Supply)

Model Part Number	PWR-CLN-600-CC5000-381AL-MP415			
Voltage Range	249 - 440VAC / 352 - 500VDC			
Frequency Range	47 – 63Hz			
Power Factor	0.95			
Leakage Current	<0.70mA IEC 60598-1; 480VAC/ 60Hz; Grounding effectively			
Surge Protection	DM 6kV, CM 10kV			

 1 Note: At 220VAC input, 25° cold start, duration=7.64 ms, 10%lpk-10%lpk. At 480VAC input, 25° cold start, duration=869µs, 10%lpk-10%lpk.

Optical and electrical characteristics are measured using Cool White LEDs (CWT)

Reading taken while test unit operating in steady state. Ambient temperature during testing is typically 25°C. Individual unit behaviour may differ due to electronic component tolerance and ambient conditions. Product parameters and application suitability shall be checked by the user prior to commissioning.

TECHNICAL SPECIFICATIONS (CONTINUED)

Environmental				
IP Rating	IP66			
IK Rating	IK09			
Operating Temp. Range	-20 to +60°C			
Thermal Management Type	Active			
Expected Lifespan	100,000 hours			
Material Composition (Body)	Aluminium Polyester powder coated			
Material Composition (Optics)	Polycarbonate			
Material Composition (Bracket)	Stainless Steel			
Material Composition (Suspension Bracket)	Stainless Steel			
Material Composition (Optical Cover)	Glass			

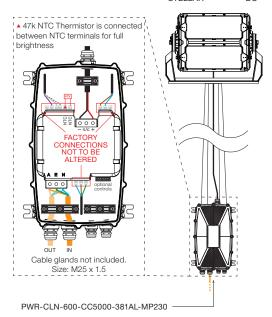
Weight/Packaging	

Luminaire Weight (MP)	31.5kg
Luminaire Weight (RPS)	20.5kg
Packaging Dimensions	710 x 560 x 310mm

REMOTE POWER SUPPLY 230 CONFIGURATION

STELLAR - XXX - XXX - XXX - RPS230

STELLAR -***-***-DC



Weight/Packaging	PWR-CLN-600-CC5000-381AL-MP230
Power Supply Weight	7.1kg
Packaging Dimensions	W 350mm H 130mm D 230mm
Packaged Weight	7.4kg
Weight/Packaging	PWR-CLN-600-CC5000-381AL-MP415
Power Supply Weight	7.1kg
Packaging Dimensions	W 350mm H 130mm D 230mm
Packaged Weight	7.4kg
Warranty	
Warranty	5 years warranty as standard

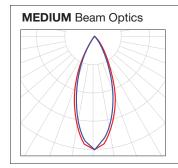
DRAGLINE MOUNT BRACKET



For draglines utilising the M.I.D. MK1763-A bracket, we've designed a customised mounting solution that requires no modification to the existing structure.

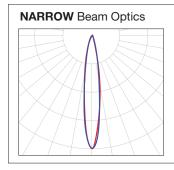


ILLUMINANCE AT DISTANCE



10m	1,220			
15m	543			
20m	305			
25m	195			
30m	136			
F at Centre (Lux)				

Polar Distribution



10m	4,326				
15m	1,922				
20m	1,081				
25m	692				
30m	480				
E _c at Centre (Lux)					

Polar Distribution

ORDERING EXAMPLE

CWT - MEDIUM - SBR - MP230 PRODUCT TYPE COLOUR OPTICS MOUNTING SUPPLY

	PRODUCT	TYPE	TYPE COLOUR TEMP.		OPTICS		MOU	MOUNTING OPTIONS		SUPPLY OPTIONS	
	STELLAR	500	CWT	Cool White	MEDIUM	Medium Optics	SBR	Suspension Bracket	MP230	Mains Powered, 230VAC nominal input voltage	
			NWT	Neutral White	NARROW	Narrow Optics	MPB	Mobile Plant Bracket	MP415	Mains Powered, 415VAC nominal input voltage	
			AMB	Amber			DLM	Dragline Mounting Bracket	RPS2301	Remote Power Supply, 230VAC nominal input voltage	

¹ Refer to KIT OPTIONS for detail

KIT OPTIONS		
KIT	PART #	DESCRIPTION
RPS230	STELLAR-***-***-DC	STELLAR Luminaire, Low Voltage DC Supply**
	PWR-CLN-600-CC5000-381AL-MP230	Coolon Industrial Power Supply 600W IP66, 2.8A constant current, 230VAC nominal input voltage, 10kV protection in 381 Aluminium Enclosure
RPS415	STELLAR-***-***-DC	STELLAR Luminaire, Low Voltage DC Supply**
	PWR-CLN-600-CC5000-381AL-MP415	Coolon Industrial Power Supply 600W IP66, 5A constant current, 415VAC nominal input voltage, 10kV protection in 381 Aluminium Enclosure

RPS415¹ Remote Power Supply, 415VAC nominal input voltage