


SPECTRUM RGBW

LED STRIP STR-SPECTRUM RGBW





The reliable Spectrum RGBW provides smooth colour changing in a compact form factor, producing rich and intensely coloured light. Spectrum RGBW is perfect for many creative architectural lighting applications when used either indirectly or directly as a line of light.

With advanced design features and a quad-chip LED that allows colour mixing to occur in each diode, Spectrum RGBW delivers a pure, bright and untainted glow of each colour that is completely uniform in appearance.

POWER PROFILE

P20D

RGBW FULL COLOUR


20W 20.6W / metre





HIGHLY VERSATILE LENGTH OPTIONS

Highly versatile length options allows the user to achieve much more accurate and adaptable lengths. The Spectrum RGBW is able to achieve any desired length within a 70mm increment.



L70

LONG USEFUL OPERATING LIFE

Coolon products use the world's most reputable LED manufacturers and the latest available standards to adequately report lumen maintenance. We strive to drive LEDs under their nominal current and use state-of-the-art heat dissipation methods, leading to durable electronics.



FLEXIBLE COLOUR MIXING VARIATIONS

Quad-chip LEDs provide spectacular colour mixing. Our high performance and superior quality LEDs have the ability to produce 16.7 million colours.



5 YEARS WARRANTY

Coolon luminaires are covered by a solid comprehensive manufacturer's warranty that covers a range of possible defects and performance parameters throughout the duration of the warranty period.



PROUDLY MADE IN AUSTRALIA

Our products are designed and manufactured in Australia. Engineered to perfection, using only the highest quality components and highly skilled labour, each luminaire is assembled and thoroughly tested to ensure that it exceeds the highest standards.



TECHNICAL SPECIFICATIONS

Product Code	STR-SPECTRUM RGBW	
Description	Spectrum RGBW LED Strip	
Segment Length (S)	350mm	
Sub-Segment Length (A)	70mm	
Number of Sub-Segments	5	
Segment Width	13.30mm	
LED Pitch	11.66mm	
LEDs Per Segment	30	
LEDs Per Sub Segment	6	
Operating Voltage	24VDC	
Typical Power Consumption per Segment	7W per segment	
Typical Power Consumption per Metre	20W per Metre	
Typical Current per 350mm Segment	■ Red - 75mA ■ Green - 75mA ■ Blue - 75mA □ White - 75mA	
Colour Rendering Index (CRI)	80 (Static White Only)	
Dimmable	Through DRV-RDM-P4, DRV-RDM CV NEO and CAS-CBU-PWM4	
Effective Beam Angle	117°	
External Heatsink Required	No	
Ambient Operating Temp	Ta -40°C to 50°C	
Thermal Management	No	
Average Lumen Maintenance @Ta 25°C	TBC	
IP Rating	IP40	
Max Continuous Connection Length	Please refer to installation limitations	
Typical Wavelength or Colour Temperature CCT	■ Red - 624nm ■ Green - 527nm ■ Blue - 468nm □ White - 3975K	

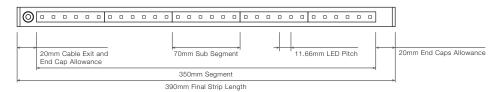
POWER & LUMEN OUTPUT

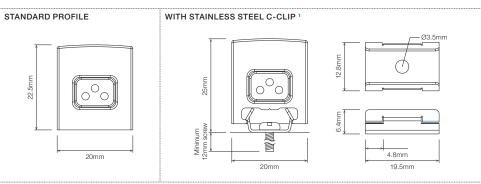
	POWER / METRE	LUMEN / METRE
□White	5W	225 lm per Metre
Red	5W	70 lm per Metre
Green	5W	175 lm per Metre
■ Blue	5W	37 Im per Metre



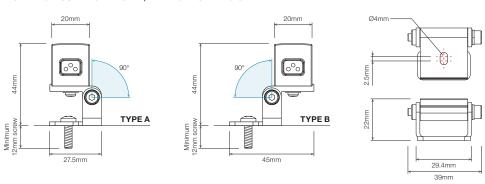
DIMENSIONS

For final strip lengths please refer to the "Product Length" table.

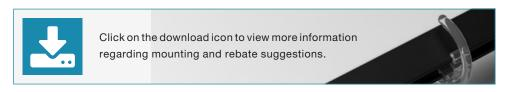




ROTATING MOUNTING BRACKET, TYPE A/B ROTATING CLIP 1



Recommended spacing between Mounting Brackets is maximum 500mm and Mounting Clips is maximum 300mm.



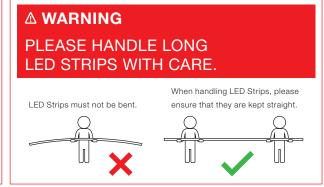


PRODUCT LENGTH

FULL SEGMENTS	SUB SEGMENTS	EXACT STRIP LENGTH	END CAP ALLOWANCE	FINAL LENGTH
S0	A1	70mm	add 40mm	110mm
S0	A2	140mm	add 40mm	180mm
S0	A3	210mm	add 40mm	250mm
S0	A4	280mm	add 40mm	320mm
S1	A0	350mm	add 40mm	390mm
S1	A1	420mm	add 40mm	460mm
S1	A2	490mm	add 40mm	530mm
S1	A3	560mm	add 40mm	600mm
S1	A4	630mm	add 40mm	670mm
S2	A0	700mm	add 40mm	740mm
S2	A1	770mm	add 40mm	810mm
S2	A2	840mm	add 40mm	880mm
S2	A3	910mm	add 40mm	950mm
S2	A4	980mm	add 40mm	1,020mm
S3	A0	1,050mm	add 40mm	1,090mm
S3	A1	1,120mm	add 40mm	1,160mm
S3	A2	1,190mm	add 40mm	1,230mm
S3	A3	1,260mm	add 40mm	1,300mm
S3	A4	1,330mm	add 40mm	1,370mm
S4	A0	1,400mm	add 40mm	1,440mm
S4	A1	1,470mm	add 40mm	1,510mm
S4	A2	1,540mm	add 40mm	1,580mm
S4	A3	1,610mm	add 40mm	1,650mm
S4	A4	1,680mm	add 40mm	1,720mm
S5	A0	1,750mm	add 40mm	1,790mm
S5	A1	1,820mm	add 40mm	1,860mm
S5	A2	1,890mm	add 40mm	1,930mm
S5	A3	1,960mm	add 40mm	2,000mm
S5	A4	2,030mm	add 40mm	2,070mm
S6	A0	2,100mm	add 40mm	2,140mm
S6	A1	2,170mm	add 40mm	2,210mm
S6	A2	2,240mm	add 40mm	2,280mm
S6	A3	2,310mm	add 40mm	2,350mm
S6	A4	2,380mm	add 40mm	2,420mm
S7	A0	2,450mm	add 40mm	2,490mm
S7	A1	2,520mm	add 40mm	2,560mm
S7	A2	2,590mm	add 40mm	2,630mm
S7	A3	2,660mm	add 40mm	2,700mm
S7	A4	2,730mm	add 40mm	2,770mm
S8	A0	2,800mm	add 40mm	2,840mm
S8	A1	2,870mm	add 40mm	2,910mm
S8	A2	2,940mm	add 40mm	2,980mm

Confirm interstate courier compliance





Custom length subject to availability

• PROFILE / DIFFUSER

P20D · P20 Profile Diffused



PROFILE COLOUR

Profile colour applicable to P20 only.



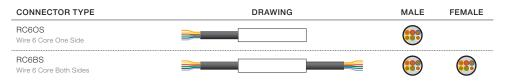






¹ Custom colours available on request.

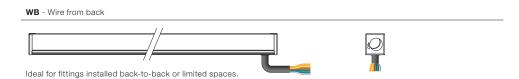
WIRING CONFIGURATION



• Please consult Coolon for details on extension cables between LED fittings, drivers and PSUs.

WIRING COLOUR CODE		
Orange / Yellow	+ VDC	
Red	- RED	
Green	- GREEN	
Blue	- BLUE	
White	- WHITE	

WIRING POSITION

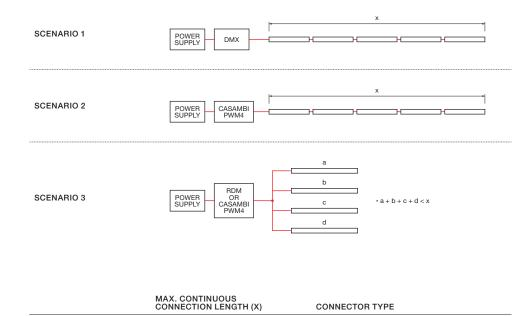


• IP RATING



Protected against solid objects greater than 1mm. No protection against liquids.

INSTALLATION LIMITS



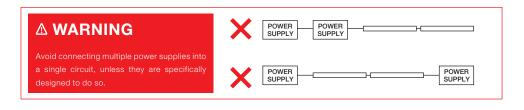
With 6 core cable (RC6OS / RC6BS)

• Please consult Coolon for details on extension cables between LED fittings, drivers and PSUs.

Maximum run length of RGBW strip may be restricted by DMX / RDM driver.
Please refer to Coolon's Driver brochures.

6,000mm

Coolon RDM / DMX Driver





ORDERING EXAMPLE



■ PRODUCT LENGTH PAGE 06

FULL SEGMENTS	SUB SEGMENTS
S0	A0
S1	A1
S2	A2
S3	A3
S4	A4
S5	
S6	
S7	
S8	

■ PROFILE / DIFFUSER PAGE 07

P20D P20 Profile Diffused

PROFILE COLOUR 1 PAGE 07

BLK	Black	
WHT	White (Standard)	
CST	Custom Colour	

■ WIRING CONFIGURATION PAGE 08

RC6OS	Wire 6 Core One Side
RC6BS	Wire 6 Core Both Sides

■ WIRING POSITION PAGE 08

WB Wire from Back

WIRING LENGTH

100	100mm
250	250mm

■ IP RATING PAGE 08

IP40 Indoor Use




¹ Custom colours available on request.

ACCESSORIES

	PRODUCT CODE	DESCRIPTION
MOUNTING		
	MC-CCLIP20	Stainless Steel C-Clip for P20 Profile
	MBR-RB-TA-BLK	Rotating Bracket, TYPE A Rotating Clip - Black
	MBR-RB-TB-BLK	Rotating Bracket, TYPE B Rotating Clip - Black

¹ Recommended spacing between Mounting Brackets is maximum 500mm and Mounting Clips is maximum 300mm.

DRIVER



POWER SUPPLY FOR OUTDOOR USE (IP67)



PWR-HLG-60H-24AU	Mean Well Power Supply HLG 60W 24V IP67
PWR-HLG-150H-24AU	Mean Well Power Supply HLG 150W 24V IP67
PWR-HI G-240H-24AU	Mean Well Power Supply HI G 240W 24V IP67

CABLE EXTENSIONS



CBI -I NR-WR5-DC-I -IP40-3M	3m Length, 5 Core Leader Cable with outdoor
OBE-EINT-WITG-DO-E-IF 40-3IVI	female 6 pin connector and lose wires
CBI-I NR-WR5-DC-I-IP40-5M	5m Length, 5 Core Leader Cable with outdoor
CBL-LINK-WR5-DC-L-IP40-5W	female 6 pin connector and lose wires
CBL-LNR-WR5-DC-L-IP40-10M	10m Length, 5 Core Leader Cable with outdoor
	female 6 pin connector and lose wires

