


PRIMO X2

LED STRIP STR-PRIMO X2





Primo X2 utilizes highly efficient LED chips and is offered in a broad range of colour temperatures.

Each segment (480mm) features 24 micro high-power LEDs and is perfect for many commercial lighting applications where value and performance are required. Primo X2 features inbuilt dimming and thermal management.

POWER LUMINOUS FLUX 21W 21.6W / metre SD · 1,400 lm / metre RD · 1,570 lm / metre P17D · 1,330 lm / metre COLOUR TEMPERATURE




HIGH PERFORMANCE

ECONOMICAL

Primo X2 is designed to provide the highest lumen output for budget applications. It offers a reasonably high lumen package while maintaining high performance and exceptional reliability.

VERSATILE LENGTH OPTIONS

Versatile length options allow the user to achieve accurate and adaptable lengths. Primo X2 can achieve any desired length in 120mm increments.



L90

LONG OPERATING LIFE

Coolon products use the world's most reputable LED manufacturers and the latest available standards to adequately report lumen maintenance. We strive to drive LEDs under their nominal current and usestate-of-the-art heat dissipation methods, leading to durable electronics.



VARIOUS CCT & COLOUR BINNING CONSISTENCY

All products are offered in various colour temperatures, and manufactured using tighter bins, ensuring excellent consistency and uniformity.



5 YEARS WARRANTY

Coolon luminaires are covered by a solid comprehensive manufacturer's warranty that covers a range of possible defects and performance parameters throughout the duration of the warranty period.



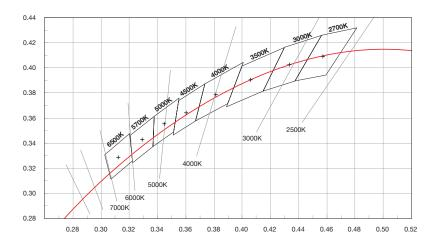
PROUDLY MADE IN AUSTRALIA

Our products are designed and manufactured in Australia. Engineered to perfection, using only the highest quality components and highly skilled labour, each luminaire is assembled and thoroughly tested to ensure that it exceeds the highest standards.

TECHNICAL SPECIFICATIONS

Product Code	STR-PRIMO X2
Description	Primo X2 High Power LED Strip
Segment Length (S)	480mm
Sub-Segment Length (A)	120mm
Number of Sub-Segments	4
Segment Width	10.50mm
LED Pitch	20.00mm
LEDs Per Segment	24
LEDs Per Sub Segment	6
Operating Voltage	24VDC
Typical Power Consumption per Segment	10.35W per 480mm Segment
Typical Power Consumption per Metre	21.6W per metre
Typical Current	431mA per 480 mm Segment
Colour Rendering Index (CRI)	80+
Dimmable	Through CTR-DALILOGIC or CTR-DIMMERLOGIC (sold separatelly)
Effective Beam Angle	110°
External Heatsink Required	No
Ambient Operating Temp	Ta -10°C to 50°C
Thermal Operating	Yes (Active)
Average Lumen Maintenance @Ta 25°C	70% @ 50,000 Hours
IP Rating	IP40
Max Continuous Connection Length	Please refer to installation limitations

COLOUR BINNING



DIMENSIONS

For final strip lengths please refer to the "Product Length" table.



STANDARD PROFILE

15.5mm

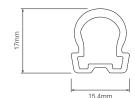
AVAILABLE IN

Diffused <u>.</u>

MOUNTING OPTIONS

• MC-STR-1513 Stainless Steel Mounting Clips

REINFORCED PROFILE



AVAILABLE IN

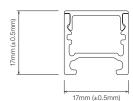
Diffused



MOUNTING OPTIONS

- MC-STR-RD Stainless Steel Mounting Clips

P17 PROFILE



AVAILABLE IN

Diffused



MOUNTING OPTIONS

- MC-XCLIP Flat Mount X-Clip

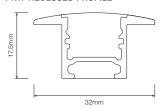
MC-STR-RBCLIP Rebate Mounting Clip

· MC-STR-SMCLIP Pivot Surface Mounting Clip

- MBR-RB-TA-P17 Rotating Bracket, TYPE A Rotating Clip

- MBR-RB-TB-P17 Rotating Bracket, TYPE B Rotating Clip

PR17 RECESSED PROFILE



AVAILABLE IN

Diffused



MOUNTING OPTIONS

- MC-XCLIP Flat Mount X-Clip

· MC-STR-SMCLIP Pivot Surface Mounting Clip

MC-STR-PR1732 Spring Mounting Clip



Click on the download icon to view more information regarding mounting and rebate suggestions.

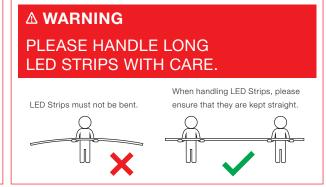


PRODUCT LENGTH SD/RD/P17

FULL SEGMENTS	SUB SEGMENTS	EXACT STRIP LENGTH	END CAP ALLOWANCE	FINAL LENGTH
S0	A1	120mm	add 25mm	145mm
S0	A2	240mm	add 25mm	265mm
S0	A3	360mm	add 25mm	385mm
S1	A0	480mm	add 25mm	505mm
S1	A1	600mm	add 25mm	625mm
S1	A2	720mm	add 25mm	745mm
S1	A3	840mm	add 25mm	865mm
S2	A0	960mm	add 25mm	985mm
S2	A1	1,080mm	add 25mm	1,105mm
S2	A2	1,200mm	add 25mm	1,225mm
S2	A3	1,320mm	add 25mm	1,345mm
S3	A0	1,440mm	add 25mm	1,465mm
S3	A1	1,560mm	add 25mm	1,585mm
S3	A2	1,680mm	add 25mm	1,705mm
S3	A3	1,800mm	add 25mm	1,825mm
S4	A0	1,920mm	add 25mm	1,945mm
S4	A1	2,040mm	add 25mm	2,065mm
S4	A2	2,160mm	add 25mm	2,185mm
S4	A3	2,280mm	add 25mm	2,305mm
S5	A0	2,400mm	add 25mm	2,425mm
S5	A1	2,520mm	add 25mm	2,545mm
S5	A2	2,640mm	add 25mm	2,665mm
S5	A3	2,760mm	add 25mm	2,785mm
S6	A0	2,880mm	add 25mm	2,905mm
S6	A1	3,000mm	add 25mm	3,025mm
S6	A2	3,120mm	add 25mm	3,145mm
S6	A3	3,240mm	add 25mm	3,265mm
S7	A0	3,360mm	add 25mm	3,385mm

Confirm interstate courier compliance







Custom length subject to availability

PRODUCT LENGTH PR17

FULL SEGMENTS	SUB SEGMENTS	EXACT STRIP LENGTH	END CAP ALLOWANCE	FINAL LENGTH
RS0	A1	120mm	add 40mm	160mm
RS0	A2	240mm	add 40mm	280mm
RS0	A3	360mm	add 40mm	400mm
RS1	A0	480mm	add 40mm	520mm
RS1	A1	600mm	add 40mm	640mm
RS1	A2	720mm	add 40mm	760mm
RS1	A3	840mm	add 40mm	880mm
RS2	A0	960mm	add 40mm	1,000mm
RS2	A1	1,080mm	add 40mm	1,120mm
RS2	A2	1,200mm	add 40mm	1,240mm
RS2	A3	1.320mm	add 40mm	1,360mm
RS3	A0	1,440mm	add 40mm	1,480mm
RS3	A1	1,560mm	add 40mm	1,600mm
RS3	A2	1,680mm	add 40mm	1,720mm
RS3	A3	1,800mm	add 40mm	1,840mm
RS4	A0	1,920mm	add 40mm	1,960mm
RS4	A1	2,040mm	add 40mm	2,080mm
RS4	A2	2,160mm	add 40mm	2,200mm
RS4	A3	2,280mm	add 40mm	2,320mm
RS5	A0	2,400mm	add 40mm	2,440mm
RS5	A1	2,520mm	add 40mm	2,560mm
RS5	A2	2,640mm	add 40mm	2,680mm
RS5	A3	2,760mm	add 40mm	2,800mm
RS6	A0	2,880mm	add 40mm	2,920mm

Confirm interstate courier compliance





[·] Custom length subject to availability

PROFILE / DIFFUSER



P17D · P17 Profile Diffused



RD · Reinforced Profile Diffused





PROFILE COLOUR

Profile colour applicable to P17 and PR17 only.





CST · Custom Colour 1



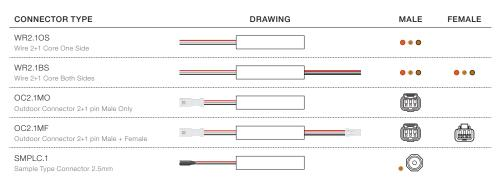
 $\mathbf{WHT} \cdot \mathbf{White}$





¹ Custom colours available on request.

WIRING CONFIGURATION



- For detailed information on Outdoor IP67 connector please contact Coolon.
- Please consult Coolon for details on extension cable between LED fittings, drivers and power supplies.

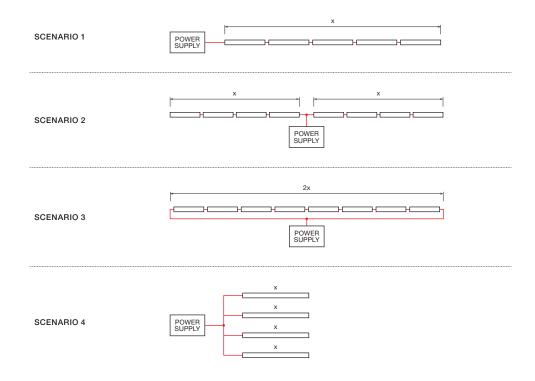
WIRING COLOUR CODE	
Red	+ VDC
Black	GND
White	Dimming

• IP RATING



Protected against solid objects greater than 1mm. No protection against liquids.

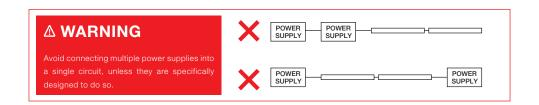
INSTALLATION LIMITS



MAX. CONTINUOUS CONNECTION LENGTH (X) CONNECTOR TYPE

6,500 mm	With standard 2+1 core (WR2.1OS / WR2.1BS)
7,700 mm	With upgraded 4+1 core (WR4.10S / WR4.1BS)
2,600 mm	With upgraded outdoor 2+1 pin connectors (OC2.1MO / OC2.1MF)
4,600 mm	With upgraded outdoor 4+1 pin connectors (OC4.1MO / OC4.1MF)

• Please consult Coolon for details on extension cable between LED fittings, drivers and power supplies.





ORDERING EXAMPLE



- COLOUR TEMPERATURE 1 PAGE 04

2.7K	2700K
3.0K	3000K
4.0K	4000K
5.0K	5000K

■ PRODUCT LENGTH PAGE 06

FULL SEG	MENTS	SUB SEGMENTS	
S0	RS0	A0	
S1	RS1	A1	
S2	RS2	A2	
S3	RS3	A3	
S4	RS4		
S5	RS5		
S6	RS6		
S7			

■ PROFILE / DIFFUSER PAGE 07

SD	Standard Profile Diffused
RD	Reinforced Profile Diffused
P17D	P17 Profile Diffused
PR17D	PR17 Recessed Profile Diffused

■ PROFILE COLOUR 2 PAGE 07

BLK	Black (Standard)
WHT	White
CST	Custom Colour

■ WIRING CONFIGURATION PAGE 08

WR2.10S	Wire 2+1 Core One Side
WR2.1BS	Wire 2+1 Core Both Sides
OC2.1MO	Outdoor Connector 2+1 pin Male Only
OC2.1MF	Outdoor Connector 2+1 pin Male + Female
SMPLC.1	Sample Type Connector 2.5mm

■ WIRING LENGTH PAGE 09

100	100mm	
250	250mm	
500	500mm	
1000	1.000mm	

■ IP RATING PAGE 08

IP40 Indoor Use



¹ Other CCT subject to availability.

² Profile colour applicable to P17 and PR17 only. Custom colours available on request.

ACCESSORIES

	PRODUCT CODE	DESCRIPTION
MOUNTING CLIP 1		
	MC-STR-1513	Stainless Steel Mounting Clips for Standard & Low Profile
	MC-STR-RD	Stainless Steel Mounting Clips for Reinforced Profile
	MC-XCLIP	Flat Mount X-Clip
	MC-STR-RBCLIP	Rebate Mounting Clip
	MC-STR-SMCLIP	Pivot Surface Mounting Clip
	MBR-RB-TA-P17-BLK	Rotating Bracket, TYPE A Rotating Clip - Black
	MBR-RB-TB-P17-BLK	Rotating Bracket, TYPE B Rotating Clip - Black
	MC-STR-PR1732	Spring Mounting Clip for PR17 Recessed Profile

1 Recommended spacing between MC-STR-RD and MC-STR-1513 Mounting Clips is maximum 300mm. Recommended spacing for all other Mounting Clips is maximum 500mm.

CONTROLLER



CTR-A2PWM 0-10V	Analogue to PWM converter for 0 – 10V dimming signal
CTR-DIMMERLOGIC	Coolon Universal Wall Dimmer
	with 0 - 10V and PWM Logic Output
CTR-DALI-LOGIC	Indoor DALI Point 1 channel Driver
	with PWM Logic Output
CTR-DALILOGIC-IP	Outdoor DALI Point 1 channel Driver
	with PWM Logic Output

POWER SUPPLY



PWR-HLG-60H-24AU	Mean Well Power Supply HLG 60W 24V IP67
PWR-HLG-150H-24AU	Mean Well Power Supply HLG 150W 24V IP67
PWR-HLG-240H-24AU	Mean Well Power Supply HLG 240W 24V IP67
PWR-HLG-320H-24AU	Mean Well Power Supply HLG 320W 24V IP67

CABLE EXTENSIONS



CBLEXT-STR-WR2.1-IP40-3M	3m Cable Extension for Strips Red. Black and White, 0,75mm² wire
CBLEXT-STR-WR2.1-IP40-5M	5m Cable Extension for Strips
CBLEXT-STR-OC2.1-IP65-3M	Red, Black and White, 0.75mm² wire 3m Connector Extension for Strips 1x Red, 1x Black, 1x White, 0.75mm² wires
CBLEXT-STR-OC2.1-IP65-5M	5m Connector Extension for Strips 1x Red, 1x Black, 1x White, 0.75mm² wires
CBLEXT-STR-WR4.1-IP40-3M	3m Cable Extension for Strips 2x Red, 2x Black, 1x White, 0.75mm² wires
CBLEXT-STR-WR4.1-IP40-5M	5m Cable Extension for Strips 2x Red, 2x Black, 1x White, 0.75mm² wires
CBLEXT-STR-OC4.1-IP65-3M	3m Connector Extension for Strips 2x Red, 2x Black, 1x White, 0.75mm² wires
CBLEXT-STR-OC4.1-IP65-5M	5m Connector Extension for Strips 2x Red, 2x Black, 1x White, 0.75mm² wires