


ARIA TW

LINEAR AC FLOODLIGHT PRJ-ARIA-TW





Aria TW is a high power linear AC floodlight luminaire with tunable white control, specifically designed for creative wall washing and grazing applications. Powerful, robust and available in multiple length options which allow for greater design flexibility. The luminaire features an integral power supply and DALI driver.

POWER (AC)

LUMINOUS FLUX

TUNABLE WHITE

23W

24.4W / 600mm unit




1,469 – 2,050 lm



46W

46.8W / 1,200mm unit



2,910 - 4,206 lm





LONG OPERATING LIFE

Coolon products use the world's most reputable LED manufacturers and the latest available standards to adequately report lumen maintenance. We strive to drive LEDs under their nominal current and use state-of-the-art heat dissipation methods, leading to durable electronics.



VARIOUS CCT & COLOUR BINNING CONSISTENCY

All products are offered in various colour temperatures, and manufactured using tighter bins, ensuring excellent consistency and uniformity.



5 YEARS WARRANTY

Coolon luminaires are covered by a solid comprehensive manufacturer's warranty that covers a range of possible defects and performance parameters throughout the duration of the warranty period.



PROUDLY MADE IN AUSTRALIA

Our products are designed and manufactured in Australia. Engineered to perfection, using only the highest quality components and highly skilled labour, each luminaire is assembled and thoroughly tested to ensure that it exceeds the highest standards.

TECHNICAL SPECIFICATIONS

Product Code	PRJ-ARIA-TW-06	PRJ-ARIA-TW-12			
Variation	Tunable White				
Length	600mm	1,200mm			
Nominal Power	23W	46W			
Body	Aluminium Alloy Body				
Finish	Brushed Natural Anodised, Brushed Bl	ack Anodised			
Cover	Polyurethane				
Endcaps	Powdercoated Die-cast Aluminium				
Cables	Standard or Low Smoke Zero Halogen	(LSZH) – On Request			
Weight	4.2kg	6.2kg			
LEDs per Luminaire	7 clusters of 4 Nichia E17 (24 pieces pe	r luminaire)			
Input Voltage	120 – 250VAC				
Input Frequency Range	50 – 60Hz				
Power Factor (PF)	> 0.9 (At full Power)				
Max. Inrush Current	< 200mA ² s @ 120V / 60Hz				
	< 200mA ² s @ 230V / 50Hz				
	< 200mA ² s @ 277V / 60Hz				
Leakage Current	< 100 μΑ				
Total Harmonics Distortion (THD)	< 2% (At full Power)				
Max. Input Power	28W	50W			
Max. Continuous Connection Length	Up to 32 Units @ 230VAC	Up to 32 units @ 230VAC			
	Up to 32 Units @ 120VAC	Up to 20 Units @ 120VAC			
Dimming / Control	Through DALI-2 Device Type 6				
External Heatsink Required	No				
Ambient Operating Temperature	Ta -40°C to 50°C				
Reported Lumen Maintenance	NCSLE17A				
TM21-11 (@ Ts = 85°C, If = 700mA)	L90 (10K) = 32,200 hours				
	L70 (10K) > 60,000 hours				
	Aria TW Max. operating values (@ Ts = 70°C, If = 680mA)				
IP Rating	IP66 (Standard)				
IK Rating	IK08 (Standard) - Not including Wiring / Connectors				

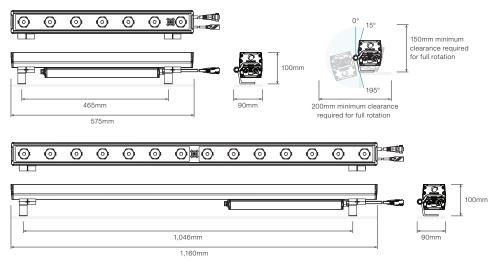
POWER & LUMEN OUTPUT

23W 24.4W / 600mm unit	20D	30D	52D	O3215D	O6010D	RO3215D	RO6010D
■ 2700K	1,595 lm	1,470 lm	1,570 lm	1,697 lm	1,469 lm	1,697 lm	1,469 lm
■ 3000K	1,996 lm	1,653 lm	1,826 lm	2,026 lm	1,753 lm	2,026 lm	1,753 lm
4000K	1,914 lm	1,770 lm	1,901 lm	2,050 lm	1,774 lm	2,050 lm	1,774 lm

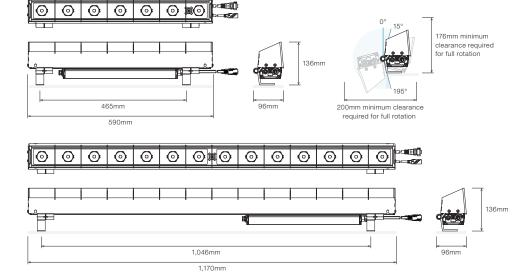
46W 46.8W / 1,200mm unit	20D	30D	52D	O3215D	O6010D	RO3215D	RO6010D
■ 2700K	3,160 lm	2,912 lm	3,111 lm	3,363 lm	2,910 lm	3,363 lm	2,910 lm
■ 3000K	3,953 lm	3,643 lm	3,892 lm	4,206 lm	3,640 lm	4,206 lm	3,640 lm
4000K	3,728 lm	3,436 lm	3,670 lm	3,967 lm	3,433 lm	3,967 lm	3,433 lm

DIMENSIONS

WITH ROTATING BRACKET



WITH ROTATING BRACKET AND GLARE SHIELD



POLAR DISTRIBUTION

ОРТІС	POLAR DISTRIBUTION
20D Narrow Beam 20° Beam Angle	
30D Medium Beam 30° Beam Angle	
52D Wide Beam 52° Beam Angle	
O3215D Oval Beam Oval 32° x 15° Beam Angle	
RO3215D Oval Rotated Beam Oval 15° x 32° Beam Angle	
O6015D Oval Beam Oval 60° x 15° Beam Angle	
RO6015D Oval Rotated Beam Oval 15° x 60° Beam Angle	



WIRING **DIAGRAMS**

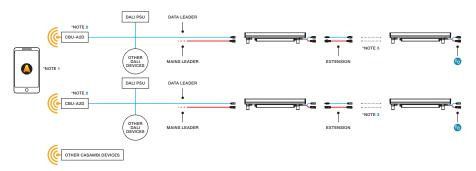
DALI INSTALLATION




0-10V INSTALLATION MAINS LEADER

¹Single luminaire control

CASAMBI INSTALLATION



- ¹ Please refer to Casambi's documentation about system limits and range
- ² Please refer to CBU-A2D documentation for reference ³ Control limits defined by the DALI system



CONNECTOR PIN-OUTS



Power Output (Female)



Power Input (Male)

1 Active 2 Neutral 3 Earth

DIMMING CONTROL

DALI Tunable White



Control Output (Female)



Control Input (Male)



PROFILE COLOUR

BNA · Brushed Natural Anodised



BLK • Brushed Black Anodised



• IP RATING

IP66

Fully protected against dust. Protected against wave-like water jets from all directions.

ORDERING **EXAMPLE**



■ PRODUCT LENGTH

06	575mm
12	1,160mm

OPTICS

20D	20° Beam
30D	30° Beam
52D	52° Beam
O3215D	Oval 32° x 15° Beam
RO3215D	Oval 15° x 32° Beam Rotated 90°
O6015D	Oval 60° x 15° Beam
RO6015D	Oval 15° x 60° Beam Rotated 90°

PROFILE COLOUR

BNA	Brushed Natural Anodised
BLK	Brushed Black Anodised

DIMMING CONTROL

DT6TW	DALI Tunable White
DT6TW_CB 1	DALI Tunable White
CAS-CBU-A2D	Casambi control through CBU-A2D



¹ CB Certification

ACCESSORIES

	PRODUCT CODE	DESCRIPTION
MOUNTING BRACKET 1		
	MBR-PRJ-ARM-500-WHT	Projector Outreach arm 500mm (1 unit), White
	MBR-PRJ-ARM-850-WHT	Projector Outreach arm 850mm (1 unit), White
	MBR-PRJ-ARM-1000-WHT	Projector Outreach arm 1000mm (1 unit), White
	MBR-PRJ-ARM-500-BLK	Projector Outreach arm 500mm (1 unit), Black
	MBR-PRJ-ARM-850-BLK	Projector Outreach arm 850mm (1 unit), Black
	MBR-PRJ-ARM-1000-BLK	Projector Outreach arm 1000mm (1 unit), Black
-	MBR-PRJ-ARM-500-CHR	Projector Outreach arm 500mm (1 unit), Chrome
	MBR-PRJ-ARM-850-CHR	Projector Outreach arm 850mm (1 unit), Chrome
	MBR-PRJ-ARM-1000-CHR	Projector Outreach arm 1000mm (1 unit), Chrome
¹ Two Outreach Arms require	ed per lumimaire.	
ACCESSORIES		
	ACC-ARIA-SPK-06	Aria Bird Spikes 600mm length (Black)
	ACC-ARIA-SPK-12	Aria Bird Spikes 1,200mm length (Black)
	ACC-ARIA-GSH-06	Aria Glare Shield 600mm length (Black)
	ACC-ARIA-GSH-12	Aria Glare Shield 1,200mm length (Black)
CABLE EXTENSIONS		
	CBL-PRJ-CBLKIT-MADA-JK-IP68-0.6M	Aria Cable Kit Mains & Data – Joiner – IP68 – 0.6 Metre
	CBL-PRJ-CBLKIT-MADA-JK-IP08-U.0M	Kit Designed to Connect 1.2 Metre Units End-to-end
	CBL-PRJ-CBLKIT-MADA-JK-IP68-2.5M	Aria Cable Kit Mains & Data – Joiner – IP68 – 2.5 Metre
	CBL-PRJ-CBLKIT-MADA-JK-IP68-5M	Aria Cable Kit Mains & Data – Joiner – IP68 – 5 Metre
		Aria Cable Kit Mains & Data Leader – IP68 – 250mm
	CBL-PRJ-CBLKIT-MADA-LK-IP68-0.2M	Data Leader Connector with Stripped Wires



CAS-CBU-A2D

CBL-PRJ-CBLKIT-MADA-TK-IP68

Casambi Bluetooth Controllable 2 Channel 0-10V / DALI Controller

+ 485mm Mains Leader Connector with Stripped Wires

Mains & Data Termination Kit for Aria products (2 caps)

