







Max Mini UG is a compact and understated linear architectural luminaire. At 36.5x30mm in size and available in various lineal lengths, Max Mini UG is offered with a uniform glow diffuser where no LEDs are visible along the length of the luminaire.

Max Mini UG is ideal for visible or direct lighting applications where the appearance of the luminaire is important to the architectural aesthetic.

POWER	LUMINOUS FLUX
28W 28W / metre	UG • 1,800 lm / metre
40W 39.2W / metre	UG • 2,500 lm / metre

2700K 3000K 4000K



COMPACT SIZE

The reduced profile dimensions allow for ease of installation in confined spaces that could not be achieved with previous halogen counterparts. When installed in visible sight, Max Mini UG also pays respect to the interior design with minimal disruption to the aesthetics.



CUSTOMISATION AT ITS BEST

Max Mini UG is a highly versatile and customisable luminaire. Select from a number of linear lengths, colour temperatures, profile colours and mounting options. Max Mini UG can be used as a marker luminaire or a flood light.



LONG OPERATING LIFE

Coolon products use the world's most reputable LED manufacturers and the latest available standards to adequately report lumen maintenance. We strive to drive LEDs under their nominal current and use state-of-the-art heat dissipation methods, leading to durable electronics.



VARIOUS CCT & COLOUR BINNING CONSISTENCY

All products are offered in various colour temperatures, and manufactured using tighter bins, ensuring excellent consistency and uniformity.



5 YEARS WARRANTY

Coolon luminaires are covered by a solid comprehensive manufacturer's warranty that covers a range of possible defects and performance parameters throughout the duration of the warranty period.



PROUDLY MADE IN AUSTRALIA

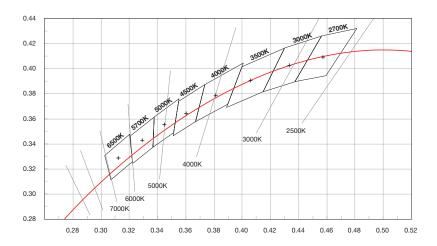
Our products are designed and manufactured in Australia. Engineered to perfection, using only the highest quality components and highly skilled labour, each luminaire is assembled and thoroughly tested to ensure that it exceeds the highest standards.



TECHNICAL SPECIFICATIONS

	28W VERSION	40W VERSION
Product Code	LNR-MAX MINI UG	
Description	Maxis Mini UG Linear Medium Power Pro	jector
Body	Aluminium Alloy Body	
Finish	Powder Coated Black (Standard), Various	Colours Available
Cover	Polycarbonate Diffused for Indoor Applic	ations
End Caps	Polycarbonate	
Segment Length (S)	300mm	
Sub-Segment Length (A)	37.5mm	
Number of Sub-Segments	8	
Segment Width	20mm	
LED Pitch	5.3mm (W) x 5.3mm (H)	
LEDs Per Segment	112	
LEDs Per Sub Segment	14	
Operating Voltage	42VDC	
Typical Power Consumption per Segment	8.50W per 300mm Segment	12.00W per 300mm Segment
Typical Power Consumption per Metre	28W per Metre	39.2W per Metre
Typical Current	200mA per 300mm Segment	280mA per 300mm Segment
Colour Rendering Index (CRI)	80+ (Standard) up to 90+	
Dimmable	Through DRV-DALIPOINT-1X5A, DRV-DA or DRV-DIMMERPOINT-1X10A (sold sepa	
Luminous Flux per Metre (Im/M)	1,800lm/Metre	2,500lm/Metre
External Heatsink Required	No	
Ambient Operating Temp	Ta -10°C to 40°C	
Thermal Operating	Yes (Active)	
Reported Lumen Maintenance TM21-11 (@ Ts = 55°C, If = 65mA)	L70 (12K) > 72,000 hours L90 (12K) = 59,000 hours	
	Max Mini UG max. operating values (@ Ts	s = 40°C, I _f = 35mA)
IP Rating	IP40 (Standard)	
Max Continuous Connection Length	Please refer to installation limitations	

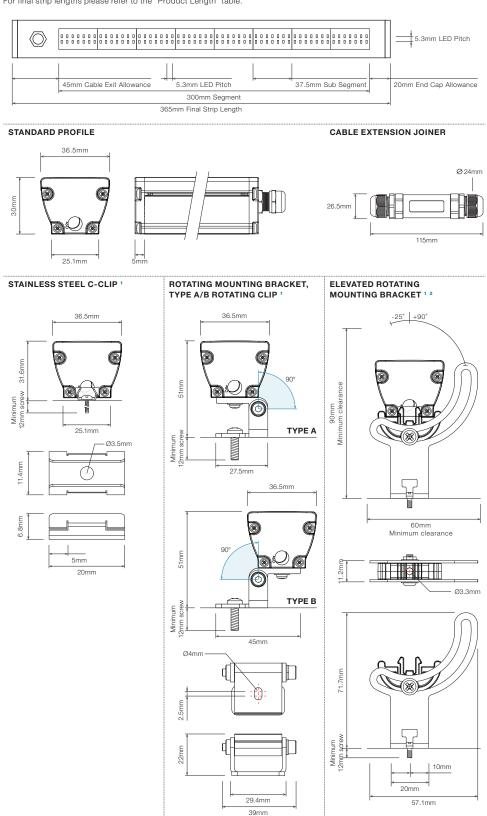
COLOUR BINNING





DIMENSIONS

For final strip lengths please refer to the "Product Length" table.



- ¹ Recommended spacing between Mounting Brackets is maximum 500mm and Mounting Clips is maximum 300mm. ² Elevated rotating bracket is the only suitable option when wire from back is required.
- **COOLON**

PRODUCT LENGTH

FULL SEGMENTS	SUB SEGMENTS	EXACT STRIP LENGTH	FINAL LENGTH
SO	A1	37.5mm	102.5mm
S0	A2	75mm	140mm
S0	A3	112.5mm	177.5mm
S0	A4	150mm	215mm
SO	A5	187.5mm	252.5mm
SO	A6	225mm	290mm
SO	A7	262.5mm	327.5mm
S1	A0	300mm	365mm
S1	A1	337.5mm	402.5mm
S1	A2	375mm	440mm
S1	A3	412.5mm	477.5mm
S1	A4	450mm	515mm
S1	A5	487.5mm	552.5mm
S1	A6	525mm	590mm
S1	A7	562.5mm	627.5mm
S2	A0	600mm	665mm
S2	A1	637.5mm	702.5mm
S2	A2	675mm	740mm
S2	A3	712.5mm	777.5mm
S2	A4	750mm	815mm
S2	A5	787.5mm	852.5mm
S2	A6	825mm	890mm
S2	A7	862.5mm	927.5mm
S3	A0	900mm	965mm
S3	A1	937.5mm	1,002.5mm
S3	A2		1,040mm
S3	A3	1,012.5mm	1,077.5mm
S3	A4	1,050mm	1,115mm
S3	A5	1,087.5mm	1,152.5mm
S3	A6	1,125mm	1,190mm
S3	A7	1,162.5mm	1,227.5mm
S4	AO	1,200mm	1,265mm
S4	A1	1,237.5mm	1,302.5mm
S4	A2	1,275mm	1,340mm
S4	A3	1,312.5mm	1,377.5mm
S4	A4	1,350mm	1,415mm
S4	A5	1,387.5mm	1,452.5mm
54 S4	A6	1,425mm	1,490mm
54 S4	A0 A7	1,462.5mm	1,527.5mm
54 S5			
	A0	1,500mm	1,565mm
S5	A1	1,537.5mm	1,602.5mm
S5	A2	1,575mm	1,640mm
S5	A3	1,612.5mm	1,677.5mm
S5	A4	1,650mm	1,715mm
S5	A5	1,687.5mm	1,752.5mm
S5 S5	A6 A7	1,725mm 1,762.5mm	1,790mm 1,827.5mm

Continued on next page



PRODUCT LENGTH

FULL SEGMENTS	SUB SEGMENTS	EXACT STRIP LENGTH	FINAL LENGTH
S6	A1	1,837.5mm	1,902.5mm
S6	A2	1,875mm	1,940mm
S6	A3	1,912.5mm	1,977.5mm
S6	A4	1,950mm	2,015mm
S6	A5	1,987.5mm	2,052.5mm
S6	A6	2,025mm	2,090mm
S6	A7	2,062.5mm	2,127.5mm
S7	A0	2,100mm	2,165mm
S7	A1	2,137.5mm	2,202.5mm
S7	A2	2,175mm	2,240mm
S7	A3	2,212.5mm	2,277.5mm
S7	A4	2,250mm	2,315mm
S7	A5	2,287.5mm	2,352.5mm
S7	A6	2,325mm	2,390mm
S7	A7	2,362.5mm	2,427.5mm
S8	A0	2,400mm	2,465mm
S8	A1	2,437.5mm	2,502.5mm
S8	A2	2,475mm	2,540mm
S8	A3	2,512.5mm	2,577.5mm
S8	A4	2,550mm	2,615mm
S8	A5	2,587.5mm	2,652.5mm
S8	A6	2,625mm	2,690mm
S8	A7	2,662.5mm	2,727.5mm
S9	A0	2,700mm	2,765mm
S9	A1	2,737.5mm	2,802.5mm
S9	A2	2,775mm	2,840mm
S9	A3	2,812.5mm	2,877.5mm
S9	A4	2,850mm	2,915mm
S9	A5	2,887.5mm	2,952.5mm
S9	A6	2,925mm	2,990mm



DIFFUSER

SD · Standard Diffused - Uniform Glow



PROFILE COLOUR

BLK · Black



CST · Custom Colour 1



 $\textbf{WHT} \boldsymbol{\cdot} \textbf{White}$



¹ Custom colours available on request



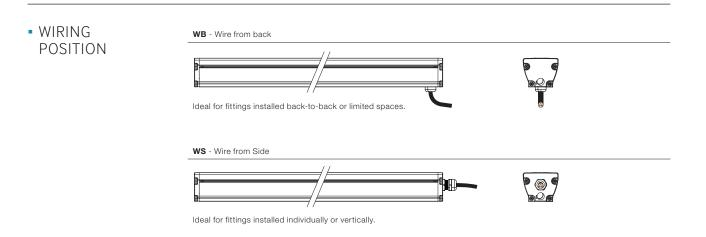
WIRING CONFIGURATION

CONNECTOR TYPE	DRAWING	MALE	FEMALE
WR2OS Wire 2 Core One Side		••	
OC2.2MO Outdoor Connector 2.2pin Male Only			
SMPLC Sample Type Connector 2.5mm		O	

Typical wiring length 1,000mm.

· Please consult Coolon for details on extension cable between LED fittings, drivers and power supplies.

WIRING COLOUR CODE	
Red	+ VDC
Black	GND







Protected against solid objects greater than 1mm. No protection against liquids.



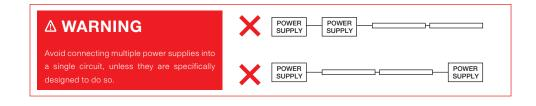
INSTALLATION LIMITS Scenario 1 X X X X X X X

MAX. CONTINUOUS	
CONNECTION LENGTH (X)	CONNECTOR TYPE

2,990 mm

With standard 2 bare wires (WR2OS)

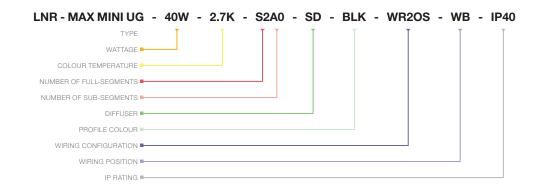
• Please consult Coolon for details on extension cable between LED fittings, drivers and power supplies.





support@coolon.com.au aus. 1300 287 533 intl. +613 8681 3633 www.coolon.com.au All documentation is subject to change without notice. Refer to our website for the latest information.

ORDERING EXAMPLE



WATTAGE PAGE 04

28W	28W per metre
40W	39.2W per metre

- COLOUR TEMPERATURE PAGE 04

COLOUR TEMPERATURE FAGE 04		
2700K CRI 80		
2700K CRI 90		
3000K CRI 80		
3000K CRI 90		
4000K CRI 80		
4000K CRI 90		

PRODUCT LENGTH PAGE 06

FULL SEGMENTS	SUB SEGMENTS
S1	AO
S2	A1
S3	A2
S4	A3
S5	A4
S6	A5
S7	A6
S8	A7
50	

DIFFUSER PAGE 08

SD

Standard Diffused - Uniform Glow

PROFILE COLOUR PAGE 08

BLK	Black (Standard)
WHT	White
CST	Custom Colour ¹

WIRING CONFIGURATION PAGE 09

WR2OS	Wire 2 Core One Side
OC2.2MO	Outdoor Connector 2.2pin Male Only
SMPLC	Sample Type Connector 2.5mm

WIRING POSITION PAGE 09

WB	Wire from Back
WS	Wire from Side

■ IP RATING PAGE 09

IP40 Indoor Use

S9

¹ Custom colours available on request.



ACCESSORIES

	PRODUCT CODE	DESCRIPTION
MOUNTING ¹		
	MC-CCLIP	Stainless Steel C-Clip
8	MBR-RB-TA-BLK	Rotating Bracket, TYPE A Rotating Clip - Black
	MBR-RB-TB-BLK	Rotating Bracket, TYPE B Rotating Clip - Black
	MBR-PMAX-E-BLK	Elevated Rotating Mounting Bracket for Max Mini - Black
	MBR-PMAX-E-WHT	Elevated Rotating Mounting Bracket for Max Mini - White
DRIVER	DRV-DALIPOINT-1X5A	DALI 5 Amps 1 Channel LED Driver
ų j		DALI 10 Amps 1 Channel Outdoor LED Driver
	DRV-DIMMERPOINT-1X10A	Rotary Wall-Mount LED Driver
POWER SUPPLY FOR OU	JTDOOR USE	
	PWR-HLG-60H-42	Mean Well Power Supply HLG 60W 42V
	PWR-HLG-150H-42	Mean Well Power Supply HLG 150W 42V
	PWR-HLG-240H-42	Mean Well Power Supply HLG 240W 42V
CABLE EXTENSIONS		
	CBI EXT-I NR-WB2.1-IP65-3M	3m Length, 3 Core RBW 16AWG Cable
		Extension with outdoor joiner
		5m Length, 3 Core RBW 16AWG Cable

|--|

(CBLEXT-LNR-WB2.1-IP65-3M	3m Length, 3 Core RBW 16AWG Cable
	OBLEXT-LINE-WEZ.T-IF03-3W	Extension with outdoor joiner
	CBLEXT-LNR-WR2.1-IP65-5M	5m Length, 3 Core RBW 16AWG Cable
		Extension with outdoor joiner
	CBI FXT-I NR-WR2.1-IP65-10M	10m Length, 3 Core RBW 16AWG Cable
	GBLEXT-LINE-WEZ.T-IF03-10W	Extension with outdoor joiner
CBLEXT-	CBI EXT-I NB-WB2 1-IP65-20M	20m Length, 3 Core RBW 16AWG Cable
	UDLEAT-LINN-WR2.1-1200-2010	Extension with outdoor joiner

